



#### Disclaimer

The information herein is based on publicly available information. It has been prepared by the Company solely for use in this presentation and has not been verified by independent third parties. No representation, warranty or undertaking, express or implied, is made as to, and no reliance should be placed on, the fairness, accuracy, completeness or correctness of the information or the opinions contained herein. The information contained in this presentation should be considered in the context of the circumstances prevailing at that time and will not be updated to reflect material developments which may occur after the date of the presentation.

The information does not constitute any offer or invitation to sell, purchase or subscribe any securities of the Company. Without the Company's consent the information may not be copied, distributed, passed on or disclosed.

This presentation contains statements that express the Company's opinions, expectations, beliefs, plans, objectives, assumptions or projections regarding future events or future results, in contrast with statements that reflect historical facts. While the Company always intends to express its best knowledge when it makes statements about what it believes will occur in the future, and although it bases these statements on assumptions that it believes to be reasonable when made, these forward-looking statements are not a guarantee of performance, and no undue reliance should be placed on such statements. Forward-looking statements are subject to many risks, uncertainties and other variable circumstances that may cause the statements to be inaccurate. Many of these risks are outside of the Company's control and could cause its actual results (positively or negatively) to differ materially from those it thought would occur. The forward-looking statements included in this presentation are made only as of the date hereof. The Company does not undertake, and specifically declines, any obligation to update any such statements or to publicly announce the results of any revisions to any of such statements to reflect future events or developments.

# Agenda

#### 01 First Half Year Results 2020

02 Financial stabilization package

03 Outlook

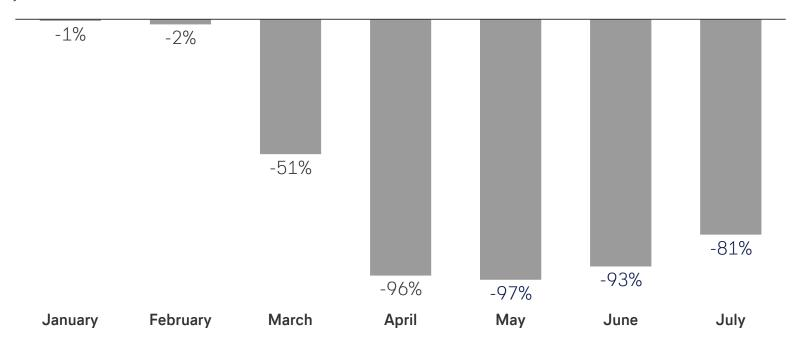
### Path to "New Normal" requires a restructuring of the business



### Restart of flight operations in May followed by gradual capacity expansion

#### **ASK Group Airlines**

(vs. previous year)



### Network Airlines: Almost complete standstill of business in Q2



- Lufthansa and SWISS mainly operate repatriation flights in April and May, Austrian Airlines and Brussels Airlines grounded until mid-June
- Gradual expansion of flight schedules in June
- 64% operating expense reduction in Q2 only partly compensates revenue shortfall

<sup>&</sup>lt;sup>1</sup> Excl. currency

### Eurowings: Operating profit declines despite significant cost reductions

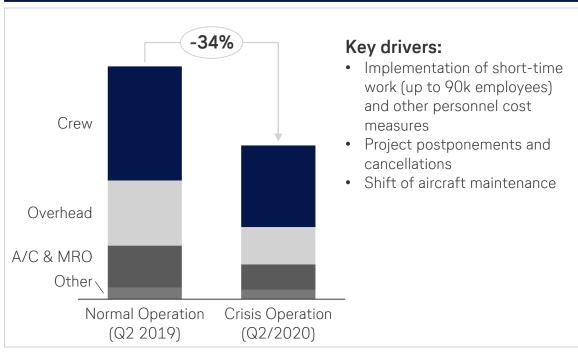


- Significant reduction of flight schedule in the second quarter
- Operating expenses down 66% in the second quarter, primarily driven by implementation of short-time work, other personnel measures and reduction of discretionary spend
- Adjusted EBIT declines 90% in the

<sup>&</sup>lt;sup>1</sup> Based on bookings <sup>2</sup> Excl. currency

### Fixed cash cost reduction limits monthly cash burn to c. EUR 550 million





#### Q2 Group cash burn

### c. EUR 550 million

average monthly operating cash burn (excluding working capital, investing and financing cash flows)

- Cash in
- Personnel
- Material
- Fuel overhedging
- Rents
- Other

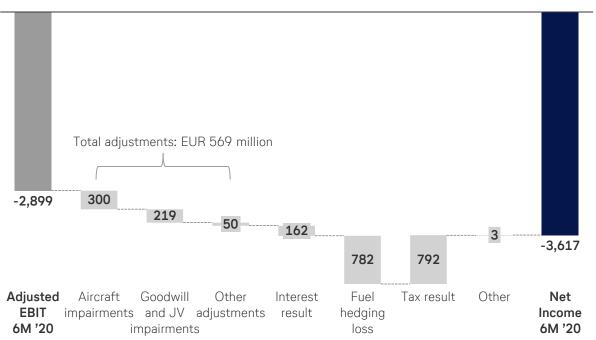
### Profits in Logistics segment up strongly, losses in MRO and Catering



- Profits in Cargo business benefit from doubling of yields in the second quarter as a result of capacity squeeze from grounding of passenger aircraft
- MRO and Catering segments hit hard by almost complete grounding of global commercial aircraft fleet
- Cost reductions in central functions more than offset Adjusted EBIT declines in Other Businesses

### Impairments and fuel hedging losses burden net income

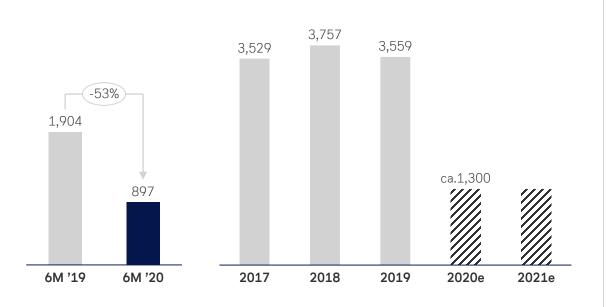
#### Adjusted EBIT / Net Income 6M 2020



- Aircraft impairments relate to 65 planes which will be permanently grounded
- Goodwill impairments relate to LSG US, Eurowings and JV operations of Lufthansa Technik
- Oil price recovery reduces fuel hedging loss by EUR 205 million compared to Q1

### Investments reduced drastically in response to the crisis

#### Gross Investments<sup>1</sup>

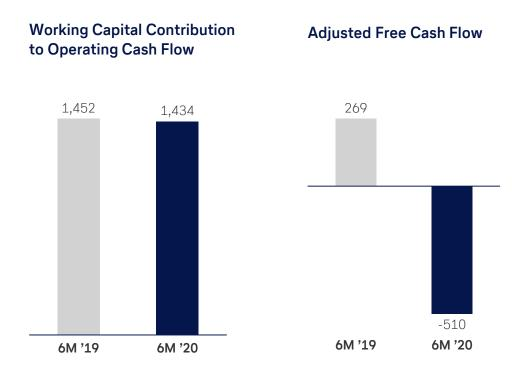


- Strong progress made in negotiating adjustment of aircraft payment and delivery schedules with aircraft manufacturers
- 23 aircraft deliveries planned in 2020 (9 received in H1), 12 in 2021
- Investments expected to amount to EUR circa 1.3 billion in 2020, similar level in 2021

<sup>&</sup>lt;sup>1</sup> Excluding cash-outs from equity investments

<sup>&</sup>lt;sup>2</sup> Amortization of operating lease obligations shown in financing cash flow

### Group-wide focus on cash preservation limits free cash flow decline

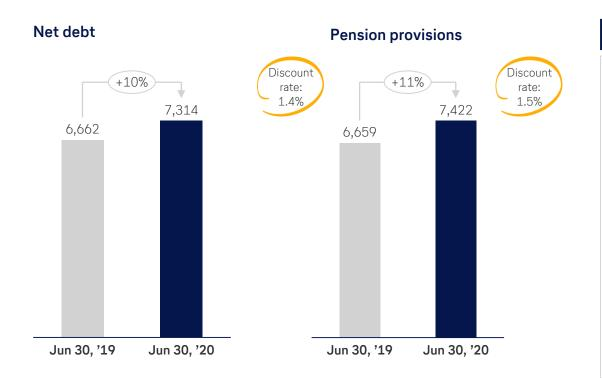


- Strict focus on cash preservation implemented across the Group
- Receivables reduction and successful negotiations with suppliers support stable working capital contribution to operating cash flow
- Positive tax effects and lower investments further limit free cash flow decline relative to earnings

<sup>&</sup>lt;sup>1</sup> Excluding cash-outs from equity investments

<sup>&</sup>lt;sup>2</sup> Amortization of operating lease obligations shown in financing cash flow

### Net debt increases only moderately relative to earnings decline



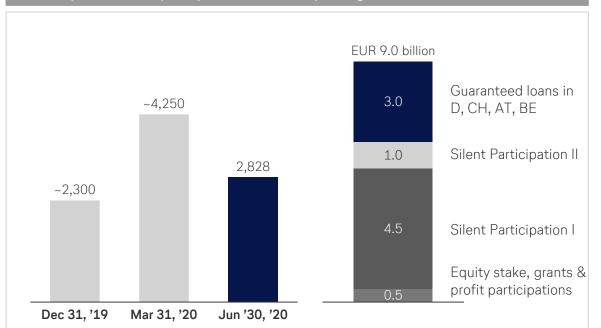
- Only moderate decline of net debt compared to year-end
- Pension provisions increase due to negative asset performance
- Adjusted Net Debt/12-month Adjusted EBITDA increases 7.5 points to 10.3

<sup>&</sup>lt;sup>1</sup> Excluding cash-outs from equity investments

<sup>&</sup>lt;sup>2</sup> Amortization of operating lease obligations shown in financing cash flow

### Stabilization measures ensure the Group's going concern

#### Centrally available liquidity & Stabilization package (undrawn as of Jun 30, '20)



#### Conclusion

#### c. EUR 11.8 billion

Total available liquidity as of June 30, 2020

- Group fully funded for the next twelve months
- Enables public market refinancing, two aircraft-backed loans secured in July (EUR 167m)
- Contributes to maintaining the Group's global competitiveness and financial strength

# Agenda

01 First Half Year Results 2020

### 02 Financial Stabilization Package

03 Outlook

### Financial Stabilization Package - Key Points

- Stabilization package agreed with the German Economic Stabilization Fund (ESF)
   ensures going concern and viability of the Lufthansa Group
- Result of intense negotiations with the ESF and EU Commission
- Secures the necessary strategic and operational flexibility of Lufthansa Group in the current challenging environment
- Preserves integrity of Lufthansa Group as an integrated airline group
- Balanced approach protecting all stakeholder groups (shareholders, creditors, customers, business partners, employees, German tax payers)

### Key facts around the stabilization package

Key elements of the stabilization package

- EUR 5.7 billion silent participation
  - EUR 4.7 billion accounted as equity<sup>1</sup> ("Silent Participation I" and grant in AT)
  - EUR 1.0 billion accounted as financial debt<sup>1</sup>, incl. conversion rights for ESF ("Silent Participation II")
- EUR 2.0 billion state-guaranteed loans in Switzerland, Austria and Belgium
- EUR 1.0 billion syndicated credit facility, 80% backed by KfW
- 20% direct stake by the ESF, contributing EUR 0.3 billion equity

Additional terms and conditions

- Conditions include, among other, no dividend payments for the time of the stabilization measure, limitations on management compensation, 2 seats on Supervisory Board to be filled in agreement with ESF, commitment to invest in further CO<sub>2</sub> emission reduction
- Except in the event of a takeover, the ESF agrees not to exercise its voting rights at the AGM in connection with the ordinary resolutions of regular AGMs

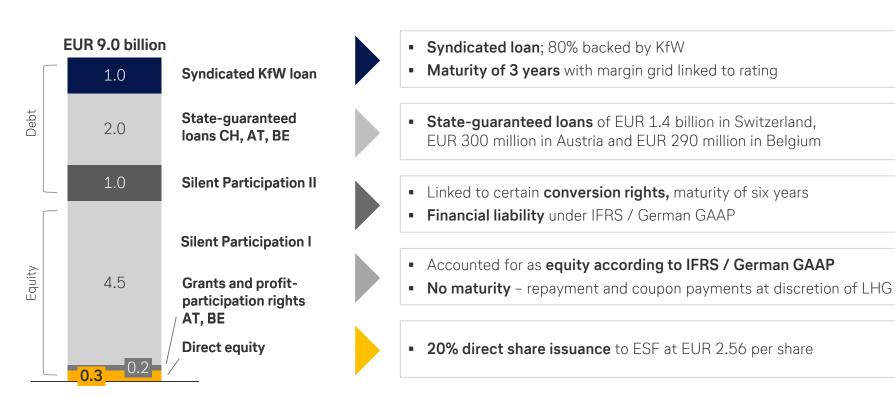
Clear exit perspective

- Subject to full repayment of the silent participations and certain minimum price, obligation of the ESF to sell all shares by Dec 31, 2023
- Clear take-out and refinancing plan in place to redeem instruments of the stabilization package with clear target to return to Investment Grade credit rating over the mid-term

Shareholder and regulatory approval

- Approved by EGM on June 25, 2020
- Clearance by EU Commission received on June 25, 2020

### Overview of the ESF stabilization package



### Key elements of the silent participation and equity instruments

#### Silent Participation I and II

#### Silent Participation I

- Deeply subordinated / only senior to equity
- Key features include loss participation and coupon deferral right
- No maturity
- Accounted as equity acc. to IFRS / German GAAP
- Broadly linear coupon step-up from 4% p.a. in 2020 / 2021 to 9.5% p.a. from 2027 onwards

#### Silent Participation II

- Two tranches with conversion features
- 6 year maturity with extension option until full repayment of Silent Participation I
- Broadly linear coupon step-up from 4% p.a. in 2020 / 2021 to 9.5% p.a. from 2027 onwards

#### Share issuance and conversion rights

#### Direct share issuance

EUR 306 million

- 119.5 million shares issued at FUR 2.56
- Subject to full repayment of the silent participations and minimum price, obligation by ESF to sell all shares by Dec 31, 2023

#### Conversion rights of Silent Participation II



- In case of a takeover or after sale of the instrument by the ESF: right to convert into 39.8 million shares at a price of EUR 2.56
- In case of non-payment of Silent Participation I coupons until 2024 (and/or until 2026) right to convert into 5% of share capital, respectively, at 5.25% discount to market price
- **Dilution protection** for 20% stake in case of a non-pre-emptive capital increase or for 25% stake in case of a takeover, at a 10% discount to market price

### Syndicated KfW loan with three year maturity

#### Key terms

#### **EUR 1** billion

syndicated credit facility

### 3 year

total maturity

#### Secured

debt instrument backed by aircraft and other assets

- EUR 1 billion syndicated revolving credit facility with
  - 80% held and backed by KfW, and
  - 20% syndicated to a bank consortium
- Loan backed by shares in Lufthansa's aircraft holding companies
- Any proceeds from capital market financing (both equity or debt) or resulting from a sale of assets / shares in subsidiaries (with few exceptions) shall be used to repay the KfW facility
- Interest rate of EURIBOR plus **3.25% p.a. in 2020** (based on current BB rating by S&P), thereafter between 2.75% and 4.75% depending on credit rating of LH Group
- Support measures in Austria, Belgium and Switzerland ring-fenced from KfW facility

### Other key terms and conditions of the stabilization package

#### Board representation

 2x seats on the Supervisory Board filled in agreement with the German government with Angela Titzrath (CEO HHLA) and Michael Kerkloh (ex-CEO Munich Airport)

#### **Voting rights**

 Except in the event of a takeover, the ESF agrees not to exercise its voting rights at the AGM in connection with the usual resolutions of ordinary AGMs

# Dividends and share repurchases

• No dividend payments and share repurchases until full exit from the stabilization package

# Fleet and emission reduction

- Subject to economic viability and market environment, commitment to invest in further
   CO<sub>2</sub> emission reduction of the fleet
- Investment in up to 80 new aircraft from 2021 to 2023 to modernize the fleet
- Expand strategic cooperation on aircraft fuels from environmentally friendly sources

# Management compensation

• Restrictions on fixed and variable **management remuneration** until repayment of 75% of the stabilization package

#### Other

Ban on acquisitions of >10% of a target's share capital until 75% of the stabilization package
has been repaid

#### **LUFTHANSA GROUP**

### Slot remedies agreed with the EU Commission

#### Overview of slot transfers



#### Key facts and conditions

- Lufthansa Group to transfer a total of 48 take-off and landing rights (slots) to a competitor
  - 3 take-off and 3 landing rights per aircraft per day for the stationing of up to 4 aircraft at Frankfurt International Airport and at Munich International Airport
  - Resulting in up to 24 daily slots each at both airports
- The slots will be allocated in a bidding process and can only be taken over by a European competitor not subject to substantial government recapitalization during the COVID-19 pandemic
- Option available to a new competitor only for first 1.5 years
- If no new competitor makes use of this option, it will be extended to existing competitors at the respective airports

# Agenda

- 01 First Half Year Results 2020
- 02 Financial stabilization package

#### 03 Outlook

### Lufthansa Group remains the leading European airline group

#### Sustainable balance of all stakeholders' interests



- Based in economically strong home markets:
   Germany, Switzerland, Austria, Belgium
- Flexible multi-hub model with premium network airlines as core




- Strategically increasing point-to-point and leisure business
- Strong financial foundation: valuable portfolio of Aviation Services. Flexible, unencumbered fleet
- #1 employees of the industry

### Ambitious targets for the New Normal



### Core elements of the restructuring program Re**New**



### Crisis measures agreed with Vereinigung Cockpit and UFO

#### Pilots - Vereinigung Cockpit (VC)

- Short-term agreement concluded in August
- Reduced top-up payments for shorttime work, compensation adjustments and reductions in pension benefits until December 2020
- No redundancies until end of March 2021
- Negotiations of crisis agreement including longer-term cost reductions continue

#### Cabin personnel - UFO

- Long-term agreement concluded in June, confirmed by union members in August
- Savings of more than half a billion euros until the end of 2023
- Suspension of pay increases, reduction in flying hours with a corresponding reduction in pay and temporary reductions in pension contributions
- Package of voluntary measures and severance programs in preparation

#### Ground staff - ver.di

- Negotiations of long-term crisis agreement aims at 20% reduction of personnel costs
- Discussion on hold since August 12, resumption dependent on improved ver.di offer

### Third package within restructuring program decided on 21 September

- Capacity in Q4 amount to between 20 and 30 percent of the prior year level (revised from ca. 50% before)
- Permanent, Group-wide capacity reduction of 150 aircraft
- Aircraft retirements (long-term storage of eight A380s and ten A340-600s, decommissioning of seven A340-600s) will result in a further impairment of up to EUR 1.1 billion booked in Q3
- Previously announced personnel surplus of 22,000 full-time positions may increase based on market development
- Negotiations with the collective bargaining partners continue irrespective of the negotiations on reconciliations of interests and social plans for redundancies
- Target to reduce the monthly cash burn to an average of EUR 400 million in winter 2020/21
- Target to return to positive operating cash flows during 2021 confirmed

# Financial outlook continues to be challenged by the effects of the Corona crisis



- Target to reduce the monthly cash burn to an average of EUR 400 million in winter 2020/21
- Substantial Adjusted EBIT losses also in H2
- Full year outlook remains highly uncertain: Expectation of significant Adjusted EBIT decline unchanged

# **Appendix**

- supplementary information-

### Traffic Data

		Jan	уоу	Feb	уоу	Mar	yoy	Q1	уоу
	Passengers in 1,000	9,043	-0.4%	8,799	-2.9%	3,914	-65.3%	21,756	-26.1%
	Available seat-kilometers (m)	26,173	-0.6%	24,006	-1.9%	14,117	-50.7%	64,296	-19.1%
	Revenue seat-kilometers (m)	20,387	1.5%	18,087	-3.5%	8,625	-62.7%	47,099	-24.0%
Total Lufthansa	Passenger load-factor (%)	77.9	1.6	75.3	-1.2	61.1	-19.5	73.3	-4.7
Group Airlines	Available Cargo tonne-kilometers (m)	1,283	-1.4%	1,185	-5.1%	980	-34.9%	3,449	-15.0%
	Revenue Cargo tonne-kilometers (m)	746	-3.0%	760	-5.4%	651	-33.5%	2,156	-15.5%
	Cargo load-factor (%)	58.1	-0.9	64.1	-0.2	66.4	1.4	62.5	-0.4
	Number of flights	83,718	-2.3%	81,157	-2.5%	44,389	-53.8%	209,264	-21.0%

# Group P&L

Lufthansa Group (in EUR m)	Q1 '20	vs. Q1 '19
Revenues	6,441	-18%
Total operating income	6,976	-16%
Operating expenses	8,162	-6%
Of which fees & charges	874	-16%
Of which fuel	1,227	-14%
Of which staff	2,143	-4%
Of which depreciation	680	+4%
Result from equity investments	-34	nmf.
Adjusted EBIT	-1,220	-263%
Adjusted EBIT Margin	-18.9%	-14.6pts.
Adjustments	-402	nmf.
EBIT	-1,622	-372%
Net interest income	-56	+30%
Other financial items	-998	nmf.
EBT	-2,676	-550%
Income taxes	553	618%
Profit / loss attributable to minority interests	-1	86%
Net income	-2,124	-521%

# Operating KPIs of Network Airlines by region

Total	Q1 '20
Number of flights	-19.6%
ASK	-18.6%
RPK	-23.9%
SLF	-5.1pts.

Europe	Q1'20
ASK	-18.6%
RPK	-24.5%
SLF	-5.2pts.
RASK ex currency <sup>1)</sup>	-10.2%

Asia / Pacific	Q1'20
ASK	-25.5%
RPK	-30.9%
SLF	-6.0pts.
RASK ex currency	-17.8%

Yield	-2.3%
Yield ex currency	-3.9%
RASK	-3.9%
RASK ex currency	-5.5%
CASK ex. fuel, ex. emissions cost	+12.6%
CASK ex currency ex fuel, ex emissions cost	+11.1%

Americas	Q1'20
ASK	-15.8%
RPK	-21.2%
SLF	-5.2pts.
RASK ex currency	-8.5%
North America	-12.8%
South America	+5.2%

Middle East / Africa	Q1'20
ASK	-14.3%
RPK	-17.6%
SLF	-3.0pts.
RASK ex currency	-3.9%

<sup>1)</sup> Regional RASK are based on regional traffic revenues only

#### Cash flow statement

Lufthansa Group (in m EUR)	Q1 '20	vs. Q1 '19
EBT (earnings before income taxes)	-2,647	-2,264
Depreciation & amortization (incl. non-current assets)	1,145	+476
Net proceeds from disposal of non-current assets	6	-12
Result of equity investments	34	+39
Net interest	56	+12
Income tax payments/reimbursements	21	+398
Significant non-cash-relevant expenses / income	1,011	+1,012
Change in trade working capital	1,871	+390
Change in other assets / liabilities	-101	-242
Operating cash flow	1,367	-191
Capital expenditure (net)	-642	+637
Free cash flow	725	+446
Adjusted Free cash flow	620	+442
Cash and cash equivalents as of 31.12.19¹ less assets held for sale	1,827	+587
Current securities	3,312	+1,234
Total Group liquidity	5,139	+1,821

<sup>1</sup> Includes regular depreciation and crisisrelated impairments

2 No tax prepayments in 2020

Non-cash effect of fuel hedge losses
related to options maturing in the remainder of 2020

4 Strict cash management

<sup>1</sup> Excluding fixed-term deposits with terms from three to twelve months (2020: 1m EUR, 2019: 2m EUR)

### Multi-Year financial overview

Lufthansa Group (in m EUR, as reported)	2015	2016	2017	2018	<b>2019</b> <sup>1</sup>
Operating KPIs					
RASK ex currency	-3.0%	-5.9%	+1.9%	-0.5%	-2.5%
CASK ex currency, ex fuel <sup>2</sup>	+2.4%	-2.5%	-1.8%	-1.7%	-1.5%
Profit & Loss					
Revenues	32,056	31,660	35,579	35,542	36,424
Fuel Cost	5,784	4,885	5,232	6,087	6,715
Adjusted EBIT	1,817	1,752	2,969	2,836	2,026
Adjusted EBIT Margin	5.7%	5.5%	8.3%	8,0%	5,6%
Balance Sheet					
Total Assets	32,462	34,697	35,778	38,213	42,659
Net Financial Debt and Pension Liabilities	9,973	11,065	8,000	9,354	13,321
ROCE	7.7%	9.0%	13.2%	11.1%	6.1%
Cash Flow statement					
Operating Cash Flow	3,393	3,246	5,368	4,109	4,030
Capital expenditure (net)	2,559	2,108	3,251	3,859	3,448
Free Cash Flow <sup>3</sup>	834	1,138	2,117	288	203

 $<sup>^{1}</sup>$  2019 reported figures including effects from IFRS 15 treatment of compensation payments, 2017 restated for better comparability  $^{2}$  Adjusted for pension effects in 2016 and 2017 as a result from the change from defined benefit to defined contribution

<sup>&</sup>lt;sup>3</sup> Adjusted free cash flow from 2018 onwards